plant them and forget them 10 EASY PERENNIALS make your garden easier – TIME-SAVING TIPS You Can Use THIS YEAR! page 26

> June 2011 • Issue 99 www.GardenGateMagazine.com

immingbird Magnets right Colors, asy-Care Plants Your Garden Needs Salvias!

Jarden

'Caradonna' Salvia

Annuals that BURST WITH BLOOMS SPRING TO FROST Bage 6

PUT YOUR BEST FOOT FORWARD Tips for a More Colorful Front Yard pages 32 & 36

PRUNE LIKE A PRO! How to Make Your Trees and Shrubs Look Better Every Year

# contents

june 2011 issue no. 99

## in every issue

## AT HOME GARDENER

grow the best	
annuals ever6	5

## **BEFORE & AFTER**

GARDEN GATE'S TOP PICKS

11 easy perennials ......20

DESIGN CHALLENGE

color all year	
----------------	--

FROM THE DRAWING BOARD

hummingbird	happiness38
-------------	-------------

CONTAINER RECIPE

planting the perfect pot ...... 42

NOTES FROM THE TEST GARDEN

## EDITOR'S CHOICE

plant an explosion	
of color	50

## features

## Dress Up Trouble Spots......12

Have a spot you don't know what to do with? Grow these tough and beautiful flowering ground covers.

## **ON THE COVER:**

Time-Saving Design ...... 26

Use our 5 time-saving tips to shorten your to-do list and maximize your free time.

## Prune Like a Pro! @ ...... 28

With our easy-to-follow photos and instructions, a few basic tools and a little time, your garden will be the envy of the neighborhood.

## Spring Curb Appeal......32

Show off this fresh and exciting season in a front yard filled with spring-blooming plants.

Just pick up a few annuals? Find out how to make them bloom all summer on page 6!



To find more tips, plans and step-bystep instructions, look for these online exclusives on our Web site.

www.GardenGateMagazine.com

- Find out which shrubs you can (and can't) prune in our *list*.
- Not sure how to figure the right measurements for your steps? Our calculator can help!



## Save Money and Work Smarter!

NEW 100-page softcover book

## **Loaded With Tips**

from the readers and editors of *Garden Gate* magazine!

find this book and others at www.**GardenGateStore**.com

## departments

reader tips	4
pest watch	5
what's new	
did you know?	
ask Garden Gate	
weed watch	
finishing touches	52

**ON THE COVER:** Find out how to keep your 'Caradonna' salvia blooming longer on page 14. Photo: David C. McClure

**ON THE BACK COVER:** 'Comtesse de Bouchaud' clematis blooms in late spring. Photo: Jack Coyier


## drawing board continued

## hummingbird favorites

he tree in the front yard on page 37 is great for offering this sunny garden some cooling shade during the hottest part of the day. But the yard still gets plenty of sun to let these plants grow and bloom vigorously.

In addition to having beautiful blooms, these plants are very easy care. The main task is deadheading the faded blooms of the red hot poker, starflower and penstemon. And though it won't promote more flowering, snap off the faded daylily blooms to tidy up the plant. Once the bee balm's flowering finishes, if you spot powdery mildew, cut back the plant to about 6 inches tall or to the fresh foliage. 'Ruby Spice' summersweet's casual-looking habit and fragrant blooms, like the other plants in this garden, will provide a lot of flower power without needing a lot of man (or woman) power. □

- Deborah Gruca




Trumpet honeysuckle Lonicera sempervirens

**TYPE** Perennial vine

WHAT IT LOOKS LIKE Very showy, long trumpet-shaped orange-red blooms in spring to summer; oval blue-green leaves; red berries in fall are attractive to birds; 6 to 20 ft. tall, 3 to 5 ft. wide

HOW TO GROW IT Full sun to part shade; vine trains easily onto an arbor or trellis; cold zones 4 to 9, heat zones 9 to 1




**Butterfly weed** Asclepias tuberosa

**TYPE** Perennial

WHAT IT LOOKS LIKE Orange summer flowers followed by attractive seed pods; 1 to 3 ft. tall, 1 to 2 ft. wide

HOW TO GROW IT Full sun to part shade; moist, well-drained soil; reseeds; attractive to butterflies and hummingbirds; cold zones 3 to 9, heat zones 9 to 1



**Coral bells** Heuchera 'Purple Petticoats'

**TYPE** Perennial

WHAT IT LOOKS LIKE Tan or cream flowers in late spring; frilly dark purple foliage; 12 to 18 in. tall, 18 to 24 in. wide

HOW TO GROW IT Part shade; moist, welldrained soil; apply a 2- to 3-in. layer of mulch after ground freezes to prevent roots from heaving; evergreen in warmer zones; cold zones 4 to 9, heat zones 9 to 1




Nasturtium Tropaeolum majus 'Vesuvius'

#### **TYPE** Annual

WHAT IT LOOKS LIKE Orange blooms from late spring to frost; medium green foliage; 10 to 12 in. tall and wide

HOW TO GROW IT Full sun to part shade; keep moist during growing season; easy to direct-sow seeds outdoors after danger of frost is past; does best in poor, infertile soil; annual, heat zones 12 to 1



Daylily Hemerocallis 'Chicago Apache'

**TYPE** Perennial

WHAT IT LOOKS LIKE Scarlet red blooms in summer; 24 to 30 in. tall and wide

HOW TO GROW IT Full sun to part shade; prefers moist, well-drained soil, but is tolerant of clay soil; rabbit-resistant; divide clumps every three to four years for the most blooms; cold zones 3 to 9, heat zones 9 to 1



Starflower Pentas lanceolata 'Butterfly White'

**TYPE** Tender perennial

WHAT IT LOOKS LIKE White star-shaped blooms from summer to frost; 12 to 22 in. tall, 10 to 18 in. wide

HOW TO GROW IT Full sun; moist, welldrained soil; very heat-tolerant with regular moisture; cold zones 10 to 11, heat zones 12 to 1



Summersweet Clethra alnifolia 'Ruby Spice'

#### TYPE Shrub

WHAT IT LOOKS LIKE Fragrant pink blooms from summer to early fall; glossy green foliage turns yellow in fall; 3 to 6 ft. tall, 3 to 5 ft. wide

HOW TO GROW IT Full sun to part shade; prefers moist, well-drained soil, but tolerates clay soils; cold zones 3 to 9, heat zones 9 to 1



Pineleaf penstemon Penstemon pinifolius

#### **TYPE** Perennial

WHAT IT LOOKS LIKE Orange-red tubular blooms from late spring to summer; 12 to 15 in. tall, 15 to 18 in. wide

HOW TO GROW IT Full sun to part shade; well-drained soil and regular moisture; reseeds — deadhead the faded flowers if you don't want lots of seedlings; cold zones 4 to 9, heat zones 9 to 1



Red hot poker Kniphofia 'Flamenco'

#### **TYPE** Perennial

WHAT IT LOOKS LIKE Orange spikes in early to midsummer; 30 to 36 in. tall, 15 to 18 in. wide

HOW TO GROW IT Full sun to part shade; rich, well-drained soil; cut faded flower spikes to encourage rebloom; leave dead foliage for winter protection; cut back plant to 3 in. tall in spring; cold zones 5 to 9, heat zones 9 to 1



Bee balm Monarda 'Jacob Cline'

#### **TYPE** Perennial

WHAT IT LOOKS LIKE Bright red flowers in summer; 3 to 4 ft. tall, 2 to 3 ft. wide

HOW TO GROW IT Full sun to part shade; moist, well-drained soil; cut back after flowering finishes if mildew occurs; divide every two to three years in spring; cold zones 4 to 9, heat zones 9 to 1